# RUIL

#### 2RB-8 (BVL) Series

HSF


#### Description

Gas Discharge Tube (GDT) Surge Arrestors operate as a voltage dependent switch. When a voltage appears across the device that is greater than its rated DC breakdown voltage the gas in the GDT will begin to ionize and conduct until is reaches it's Impulse Spark-over Voltage. At this point, the device is fully in its on state and a low arc voltage is maintained irrespective of discharge current. When the transient passes, the GDT will reset to its non-conducting state. GDT technology is capable of handling very high surge currents, posses very high off-state insulating resistance s and is very low in capacitance making them ideal as a stand-alone protector or as the primary stage of a multi-stage circuit protection design.

2R-8/BVL is a ultra-fast response series GDT produced by Ruilon, specifically designed to be used in conjunction with high-speed protection products. This series of products has higher glow voltage and arc voltage, and their ultra-fast response speed can lower the residual voltage of the circuit during impact, for better protection.

#### Features

- I High follow current capability
- I Ultra-fast response time
- I Stable breakdown voltage
- I 8/20µs Impulse current capability: 10KA
- I Non-Radioactive
- I Ultra Low capacitance (<1.5pF)
- I Size: Φ8mm\*6mm
- I Storage and operational temperature: -40~+125°C



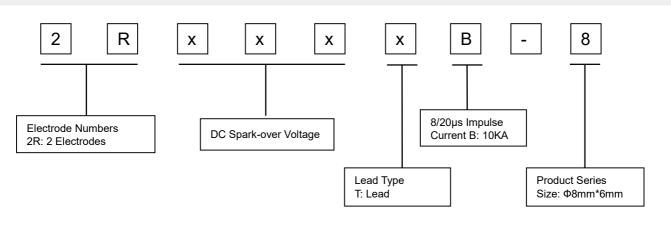
#### **Agency Approvals**

Agency	Standards	Certificate No.	
<b>A</b> L°	UL497B	E465335	
<b>A</b> L°	UL1449	E479668	
TÜVRheinland	EN 61643-311 IEC 61643-311	J50571931	

#### Applications

- I Application with high follow current
- I Power supply
- I Consumer electronics
- I AC power line devices

#### Part Number Code



Specifications are subject to change without notice. Please refer to http://www.ruilon.com.cn for current information. Version: A2/2024-06-04 File Number: SP-GDT-124

# RUIL

## Gas Discharge Tubes (GDT)

2RB-8 (BVL) Series

#### **Electrical Characteristics**

Model			2R350TB-8	2R400TB-8	2R470TB-8	Units
Product code			10.12.82.3500-BVL	10.12.82.4000-BVL	10.12.82.4700-BVL	Units
DC Spark-over Voltage <sup>1) 2)</sup>	at 100V/s	3	350±20%	400±20%	470±20%	V
Impulse Spark-over Voltage	at 100V/µ	Su	<500	<550	<600	V
	at 1KV/µ	S	<600	<650	<700	V
Front of wave spark-over voltage	at 1.2/50	µs, 6 kV	<750	<800	<850	V
Service life (According to IEC 61	643-311)					
Nominal impulse discharge currer	nt 8/20µs	±5 times	10	10	10	KA
Maximum discharge current 8/2	0µs	1 time	20	20	20	KA
Impulse discharge current 10/35	50µs	2 times	2	2	2	KA
Alternating Discharge Current 5	0Hz,1S	10 times	10	10	10	А
Impulse Life 10/1000µS		300 times	100	100	100	А
1.2/50μS, 2Ω		40 times	20	20	20	KV
1.2/50μS, 12Ω		80 times	20	20	20	KV
Glow Voltage at 10r	mA		~160	~160	~170	V
Arc Voltage at 1A			~16	~18	~20	V
Insulation Resistance			>1	>1	>1	GΩ
Insulation Resistance Measuring Voltage			100	100	100	$V_{\text{DC}}$
Capacitance at 1M	Hz		<1.5	<1.5	<1.5	pF
Weight			~1.5	~1.5	~1.5	g
Operation and storage temperature	e		-40~+125	-40~+125	-40~+125	°C
Climatic category (IEC60068-1)			40/125/21	40/125/21	40/125/21	
Agency Approvals <sup>3)</sup>						
UL497B	E46533	5	Ø	Ø	Ø	
UL1449	E47966	8				
EN 61643-311 IEC 61643-311	J50571	931				
Marking, red negative			RUILON350B Y	RUILON400B Y	RUILON470B Y	
			B - Ultra-fast response Y - Year of production	time		
Surface treatment	Во	ody	Nickel Plated			
	Wi	re	Tin plated			

<sup>1)</sup> At delivery AQL 0.65 level II, DIN ISO 2859.

<sup>2)</sup> In ionized mode.

<sup>3)</sup> Indicates that the product has passed the certification, -- indicates that the product is not certified.

# RUIL

## Gas Discharge Tubes (GDT)

2RB-8 (BVL) Series

#### **Electrical Characteristics**

Model			2R600TB-8	2R800TB-8	2R1000T-8	11
Product code			10.12.82.6000-BVL	10.12.82.8000-BVL	10.12.82.1020-BVL	Units
DC Spark-over Voltage 1) 2)	at 100V/s	6	600±20%	800±20%	1000±20%	V
Impulse Spark-over Voltage	at 100V/µ	S	<750	<1000	<1200	V
	at 1KV/µ	S	<850	<1100	<1300	V
Front of wave spark-over voltage	at 1.2/50	µs, 6 kV	<1000	<1250	<1500	V
Service life (According to IEC 61	643-311)					
Nominal impulse discharge curre	nt 8/20µs	±5 times	10	10	10	KA
Maximum discharge current 8/2	0µs	1 time	20	20	20	KA
Impulse discharge current 10/3	50µs	2 times	2	2	2	KA
Alternating Discharge Current 5	0Hz,1S	10 times	10	10	10	А
Impulse Life 10/1000µS		300 times	100	100	100	А
1.2/50μS, 2Ω		40 times	20	20	20	κv
1.2/50μS, 12Ω		80 times	20	20	20	κv
Glow Voltage at 10	mA		~180	~230	~230	V
Arc Voltage at 1A			~20	~28	~28	V
Insulation Resistance			>1	>1	>1	GΩ
Insulation Resistance Measuring Voltage			100	100	100	V <sub>DC</sub>
Capacitance at 1M	lHz		<1.5	<1.5	<1.5	pF
Weight			~1.5	~1.5	~1.5	g
Operation and storage temperatur	e		-40~+125	-40~+125	-40~+125	°C
Climatic category (IEC60068-1)			40/125/21	40/125/21	40/125/21	
Agency Approvals <sup>3)</sup>						
UL497B	E46533	5	Ø	Ø		
UL1449	E47966	8	Ø	Ø	Ø	
EN 61643-311 IEC 61643-311	J50571	931	Ø	Ø		
Marking, red negative			RUILON600B Y	RUILON800B Y	RUILON1000B Y	
			B - Ultra-fast response time Y - Year of production			
Surface treatment	Во	dy	Nickel Plated			
	Wi	re	Tin plated			

<sup>4)</sup> At delivery AQL 0.65 level II, DIN ISO 2859.

<sup>5)</sup> In ionized mode.

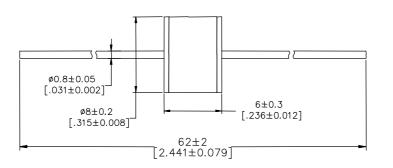
<sup>6)</sup> © indicates that the product has passed the certification, -- indicates that the product is not certified.

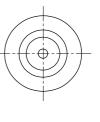


### 2RB-8 (BVL) Series

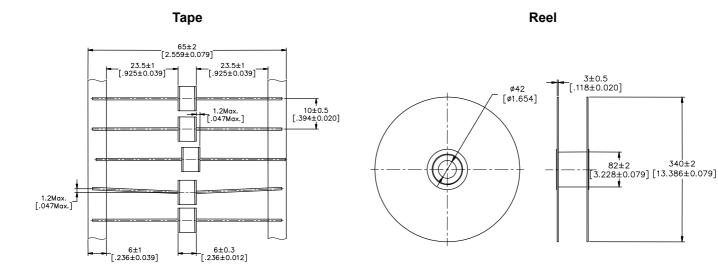
HSF

#### Dimensions (Unit: mm/inch)





### Packaging Information (Unit: mm/inch)





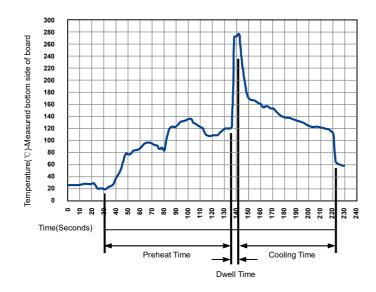
	Reel	Carton
Size	340×78mm	350×350×407mm
Quantity	MPQ/MOQ: 1 reel=800pcs	1 Carton=5 reels =4,000pcs
Photos		

Specifications are subject to change without notice. Please refer to http://www.ruilon.com.cn for current information. Version: A2/2024-06-04 File Number: SP-GDT-124



### 2RB-8 (BVL) Series

Soldering Parameters - Wave soldering (Thru-Hole Devices)



Wave Soldering Condition		Pb-Free assembly	
Preheat	Temperature Min	100°C	
	Temperature Max	150°C	
	Time (Min to Max)	60-180 Seconds	
Solder Pot Temperature		280°C Max	
Solder Dwell Time		2-5 Seconds	

#### **Terms and definitions**

NO.	ltem	Definitions				
1	Gas discharge tube(GDT)	A gap, or several gaps, in an enclosed discharge medium, other than air at atmospheric pressure, designed to protect apparatus or personnel, or both, from high transient voltages. Also referred to as "gas tube surge arrester".				
2	DC Spark-over Voltage	C Spark-over				
3	Impulse Spark-over Voltage	The highest voltage which appears across the terminals of a gas discharge tube in the period between the application of an impulse of given wave-shape and the time when current begins to flow.				
5	Arc voltage	Voltage drop across the GDT during arc current flow.				
6	Glow voltage	Peak value of voltage drop across the GDT when a glow current is flowing.				
7	Impulse discharge current 8/20µs	Current impulse with a nominal virtual front time of 8 $\mu s$ and a nominal time to half-value of 20 $\mu s.$				
8	Alternating Discharge Current	The rms value of an approximately sinusoidal alternating current passing through the gas discharge tube.				
9	Insulation Resistance	Insulation resistance shall be measured from each terminal to every other terminal of the GDT. The test is performed with DC50V when normal spark-over Voltage 70~150V, others with DC100V.				
10	Capacitance	The capacitance shall be measured once at 1 MHz between all terminals unless otherwise specified.				